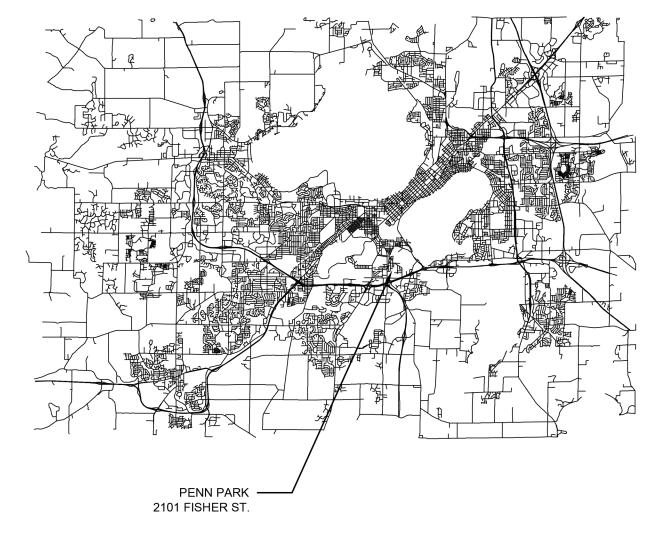
#### **LEGEND**

- **E** EX. ELECTRICAL HAND HOLE
- **EX. ELECTRICAL PEDESTAL**
- EX. TELEPHONE PEDESTAL
- EX. WATER HYDRANT
- EX. WATER VALVE
- EX. PROPERTY LINE

EX. CONTOUR (INDEX)

- --- EX. EASEMENT
  - EX. FENCE LINE
- EX. TREE LINE
- EX. CONTOUR (INTER)
  - EX. ABANDONED UTILITY
- EX. ABANDONEL
- E EX. ELECTRIC
- FO EX. FIBER OPTIC
- G EX. NATURAL GAS
- OH EX. OVERHEAD LINE
- SN EX. SANITARY SEWER
- ST EX. STORM SEWER
- EX. CABLE TV
  - EX. UNDERGROUND TELEPHONE
- W EX. WATER LINE
- EX. GRAVEL
- EX. CONCRETE
- - ###.## PRO. SPOT ELEVATION
    - PRO. CONTOUR (INDEX)
    - PRO. CONTOUR (INTER)
- - PRO. GRADING LIMITS
  - PRO. SILT SOCK
    - PRO. CONSTRUCTION FENCE
- PRO. ASPHALT
- PRO. CONSTRUCTION ENTRANCE

# 2023 PENN PARK COURTS MUNIS NUMBER: 13930-51-130







# City of Madison Department of Public Works PARKS DIVISION

City-County Building, Suite 104 210 Martin Luther King, Jr. Blvd. Madison, WI 53703

> play MADISON PARKS



#### SHEET SCHEDULE

- 0.1 COVER SHEET
- .1 EXISTING CONDITIONS
- 1.2 PROJECT LOCATION AND SITE ACCESS
- 1.3 DEMOLITION AND PROTECTION PLAN
- 2.1 SITE PLAN
- .1 GRADING AND EROSION CONTROL PLAN
- 4.1 DESIGN COMPUTATIONS
- 5.1 PAVEMENT DETAIL
- 5.2 COURT LAYOUT DETAILS
- 5.3 FENCING DETAILS
- 5.4 BASKETBALL GOAL DETAILS
- 1 SITE ELECTRICAL PLAN
- E2 UTILITY PLAN ELECTRICAL SERVICE DETAILS

PROJECT:

2023 PENN PARK COURTS

Although every effort has been made in preparing these plans and checking them for accuracy, the contractor and subcontractors must check all details and dimensions of their trade and be responsible for the same

ADVERTISED TO BID	03-30-2023

PUBLIC WORKS PROJECT #:

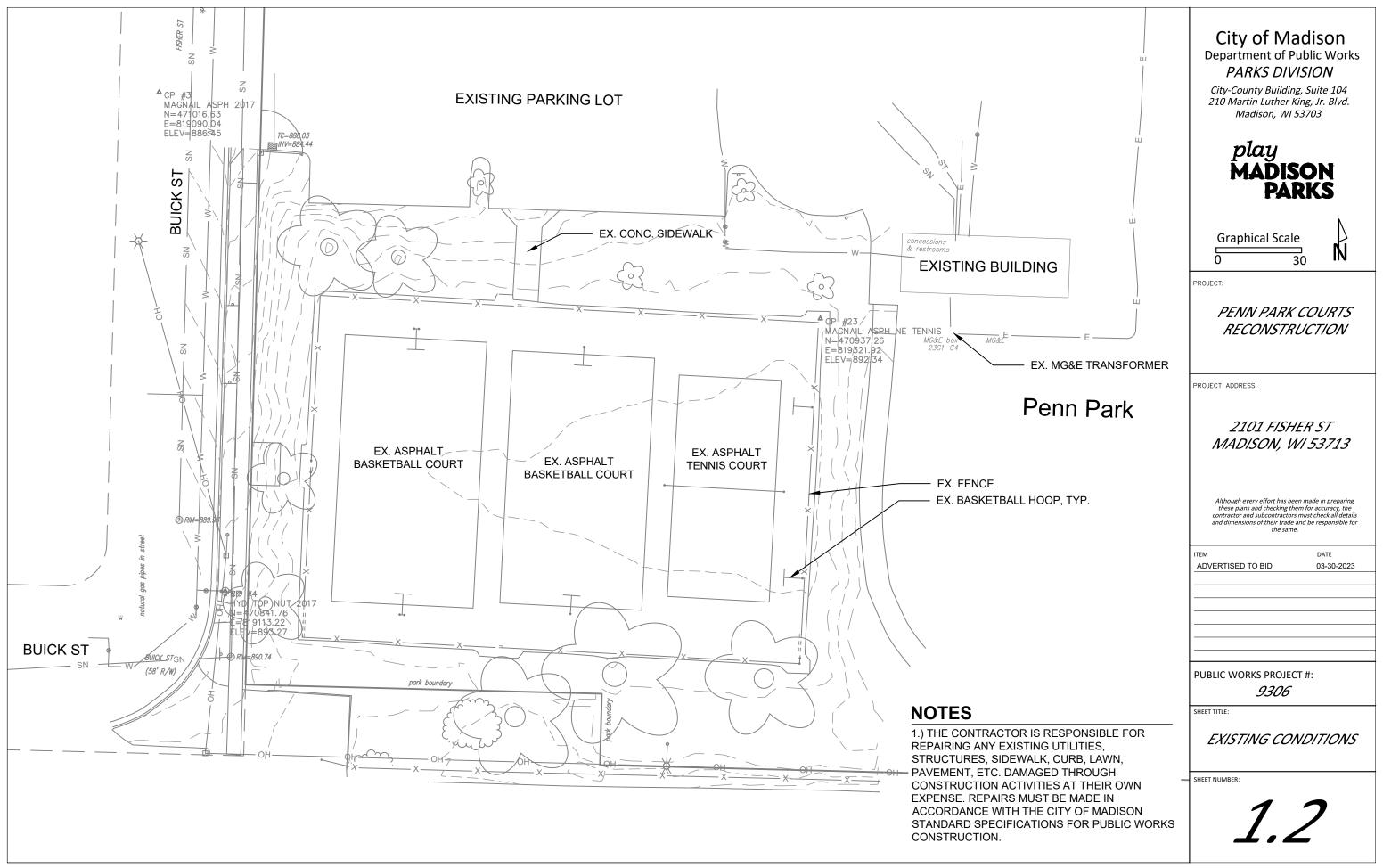
9306

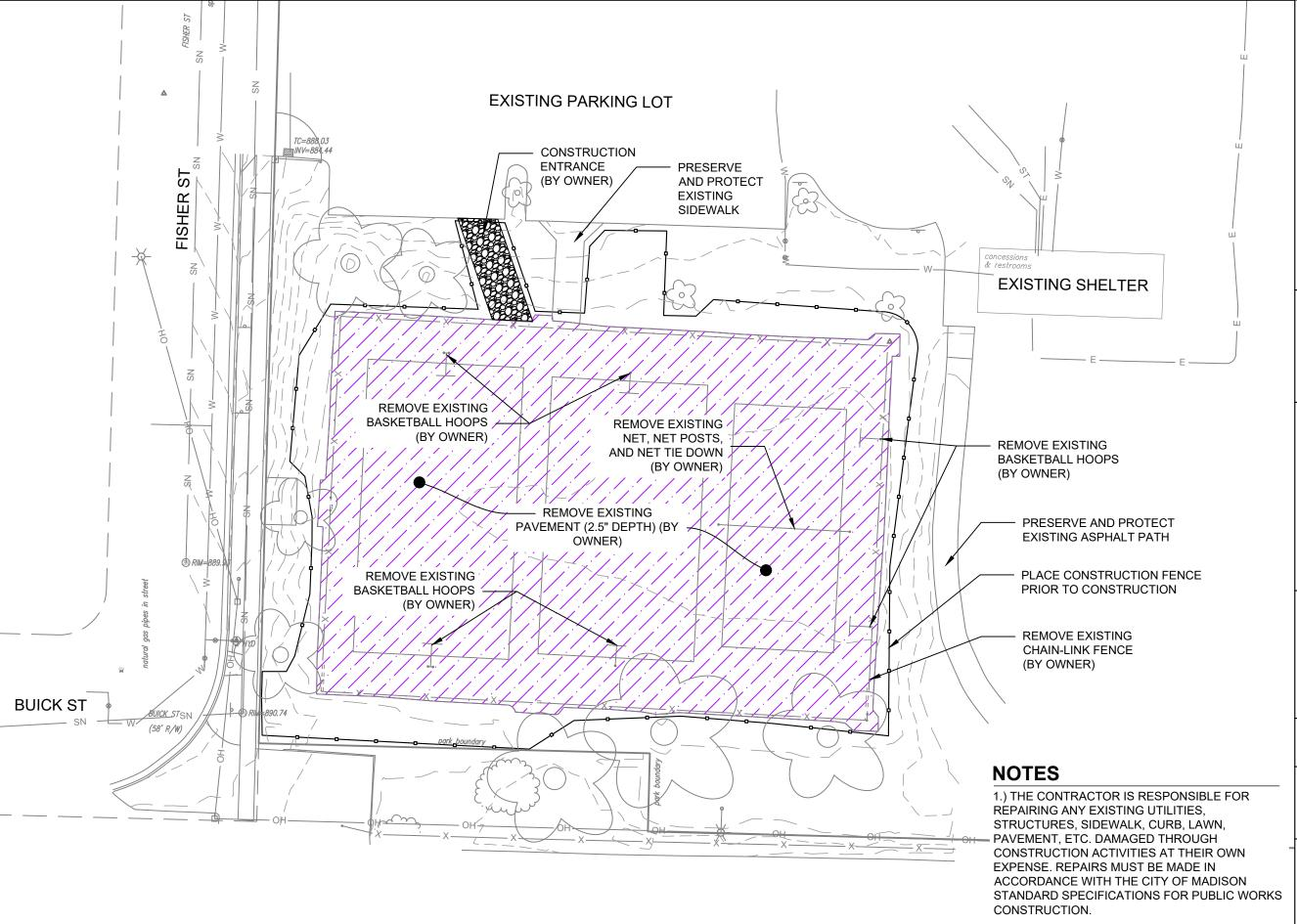
SHEET TITLE:

COVER SHEET

SHEET NUMBER:







City of Madison
Department of Public Works
PARKS DIVISION

City-County Building, Suite 104 210 Martin Luther King, Jr. Blvd. Madison, WI 53703

> play MADISON PARKS

Graphical Scale

e 30 |

PROJECT:

PENN PARK COURTS
RECONSTRUCTION

PROJECT ADDRESS:

2101 FISHER ST MADISON, WI 53713

Although every effort has been made in preparing these plans and checking them for accuracy, the contractor and subcontractors must check all details and dimensions of their trade and be responsible for the same.

ADVERTISED TO BID

DATE

BID 03-30-2023

PUBLIC WORKS PROJECT #:

9306

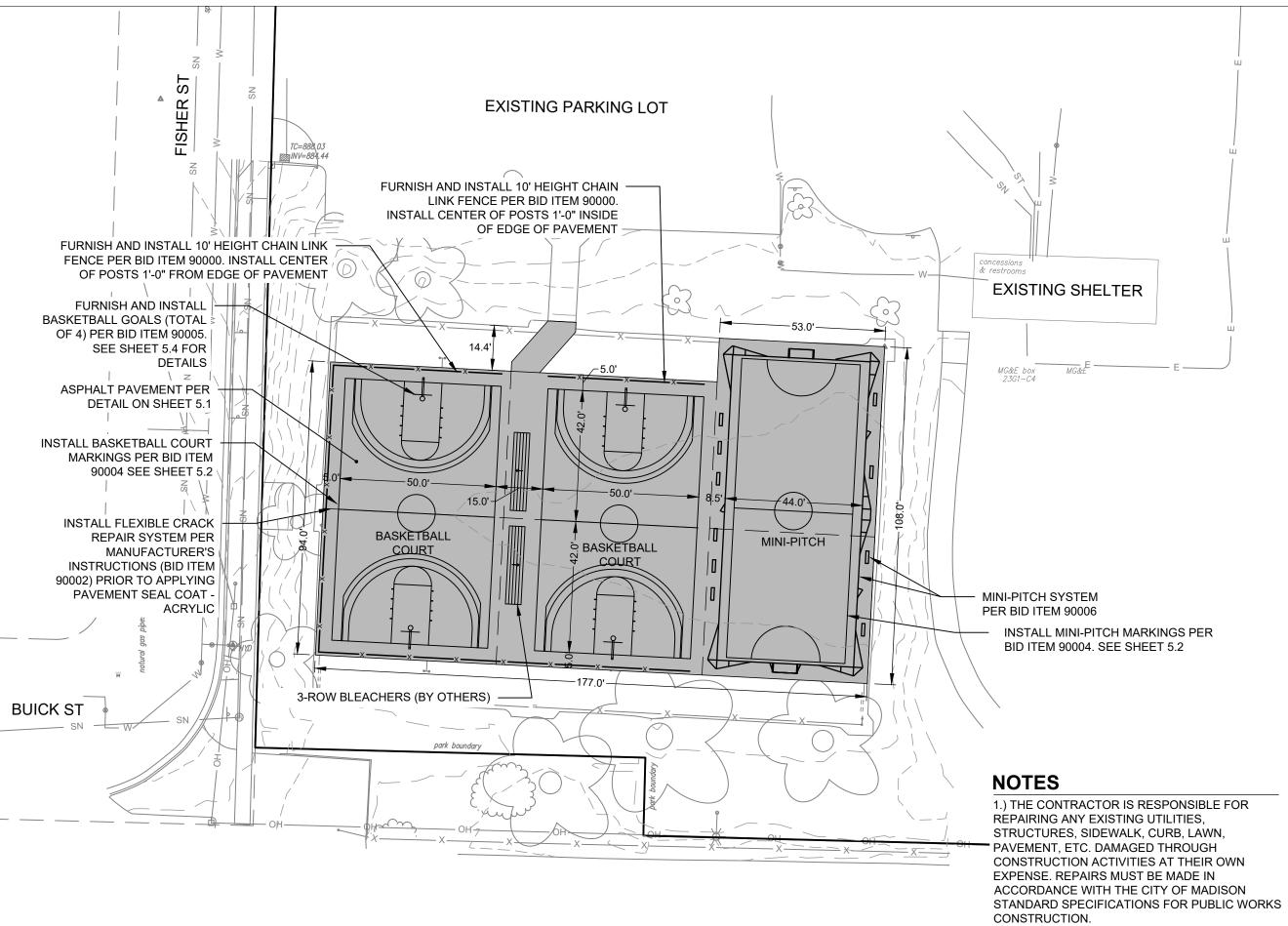
SHEET TITLE:

DEMOLITION AND

EROSION CONTROL

PLAN

SHEET NUMBER:



# City of Madison Department of Public Works PARKS DIVISION

City-County Building, Suite 104 210 Martin Luther King, Jr. Blvd. Madison, WI 53703

### play MADISON PARKS

Graphical Scale
0 30



PROJECT:

PENN PARK COURTS RECONSTRUCTION

PROJECT ADDRESS:

2101 FISHER ST MADISON, WI 53713

Although every effort has been made in preparing these plans and checking them for accuracy, the contractor and subcontractors must check all details and dimensions of their trade and be responsible for the same.

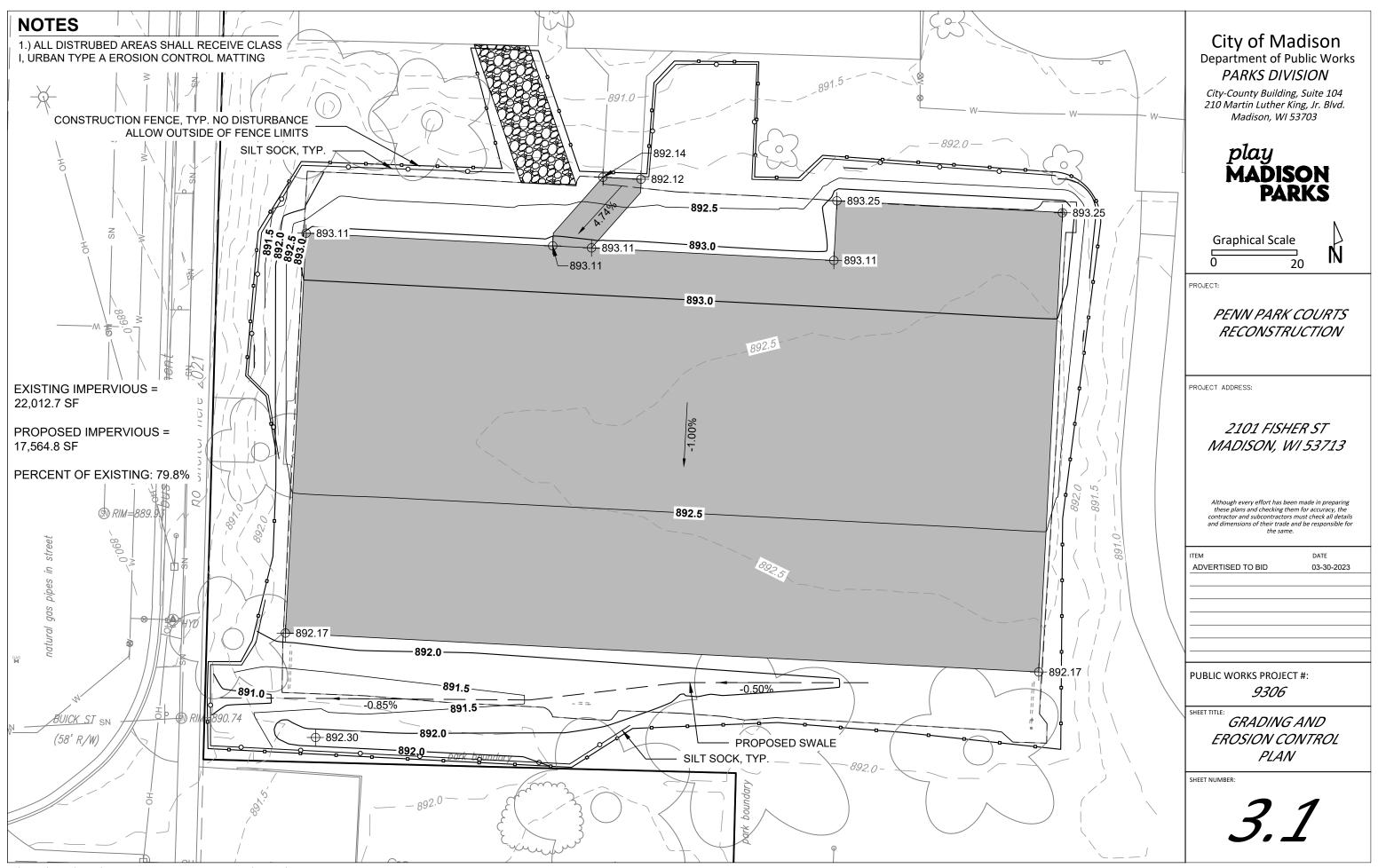
ITEM	DATE
ADVERTISED TO BID	03-30-2023

PUBLIC WORKS PROJECT #: 9306

SHEET TITLE:

SITE PLAN

SHEET NUMBER:



	Penn Park	Courts Reconstruction	on								
	City of Madiso	n Public Works Contract 93	806								
		Date: 3/13/2023									
	Notes:										
	Positive volum	es are cuts, negative volume	es are fills.								
	Not all parts of	fall surface models (Digital	Terrain Models) are used for	computations	or intended fo	r actual cor	struction.				
Sort	Grp	M aterial	<i>ltem</i>	From Surface Model	To Surface Model	area (sq ft)	depth (ft)	Unfac- tored volume (cu ft)	Unfac- tored volume (cu yd)	Expan- sion Factor (%)	Factored (Uncom- pacted) Volume (cu yd)
	Grass to										
1.1		Topsoil Excavate	Strip 6" topsoil	n/a	n/a	2784.00	0.50	1392.00	51.6	0%	51.6
	Grass to		Cut subsoil to proposed				l .		1		l
1.2		Subsoil Excavate	subgrade	Ex-6in	Pro-6in	2784.00	varies	311.58	11.5	0%	11.5
	Grass to		Fill subsoil to proposed		D 0:	070400		000 07		201	
1.3		Subsoil Place	subgrade	Ex-6in	Pro-6in	2784.00	varies	-626.67	-23.2	0%	-23.2
	Grass to	T " DI	DI 011 / 11	,	,	0704.00	0.50	4000 00	54.0	00/	54.0
1.4		Topsoil Place	Place 6" topsoil	n/a	n/a	2784.00	-0.50	-1392.00	-51.6	0%	-51.6
0.4	Pavement to		0.5" 5 - 11. M 1		,	4444.00	0.74	0400.44	445.0	00/	445.0
2.1		Gravel Excavate	8.5" Depth Material	n/a	n/a	4414.00	0.71	3126.44	115.8	0%	115.8
2.2	Pavement to Grass	Cuba sil Evasuata	Cut subsoil to proposed	Fv. 44im	Pro-6in	4444.00		104 44		00/	
2.2	Pavement to	Subsoil Excavate	subgrade Fill subsoil to proposed	Ex-11in	Pro-oin	4414.00	varies	184.14	6.8	0%	6.8
2.3		  Subsoil Place	· ·	Ex-11in	Pro-6in	4414.00	varies	-1841.40	-68.2	0%	-68.2
2.3	Pavement to	Subsoil Place	subgrade	EX-11111	P10-0III	44 14.00	varies	-1041.40	-00.2	0%	-00.2
2.4		Topsoil Place	Place 6" topsoil	n/a	n/a	4414.00	-0.50	-2207.00	-81.7	0%	-81.7
2.4	Pavement to	TOPSOIL Flace	riace o topsoli	II/a	II/a	44 14.00	-0.50	-2207.00	-01.7	0 70	-01.7
3.1		Gravel Excavate	8.5" Depth Material	n/a	n/a	17565.00	0.71	12441.29	460.8	0%	460.8
3.1	Pavement to	Oraver Excavate	Cut subsoil to proposed	II/a	II/a	17303.00	0.71	12441.29	700.0	0 /0	700.0
3.2		Subsoil Excavate	subgrade	Ex-11in	Pro-15in	17565.00	varies	3635.82	134.7	0%	134.7
0.2	Pavement to	Saboti Excavato	Fill subsoil to proposed		7 10 10111	11000.00	,31100	0000.02	10 1.7	3,0	.51.7
3.3		Subsoil Place	subgrade	Ex-11in	Pro-15in	17565.00	varies	-1492.56	-55.3	0%	-55.3
3.0	Pavement to		3. 440		1.0.10	.,			1	- / 0	-5.5
3.4		New Pavement and Base	15" depth material	n/a	n/a	17565.00	-1.25	-21956.25	-813.2	0%	-813.2

#### **Computation Summary**

Positive volumes are cuts (material available), negative volumes are fills (material needed)

Sum of Factored (Uncom-pacted) Volume (cu yd)	
576.58	
-813.19	
153.02	
-146.69	
51.56	
-133.30	
-312.02	
	(Uncom-pacted) Volume (cu yd)  576.58 -813.19 153.02 -146.69 51.56 -133.30

Bid Item	Quantity	Units	Relation to Table Above
			= Subsoil Excavate + Topsoil Excavate +
20101 Excavation Cut	781	CY	Gravel Excavate
20221 Topsoil	798	SY	= (Topsoil Place)/167

### City of Madison Department of Public Works PARKS DIVISION

City-County Building, Suite 104 210 Martin Luther King, Jr. Blvd. Madison, WI 53703



PROJECT:

PENN PARK COURTS RECONSTRUCTION

PROJECT ADDRESS:

2101 FISHER ST MADISON, WI 53713

Although every effort has been made in preparing these plans and checking them for accuracy, the contractor and subcontractors must check all details and dimensions of their trade and be responsible for the same.

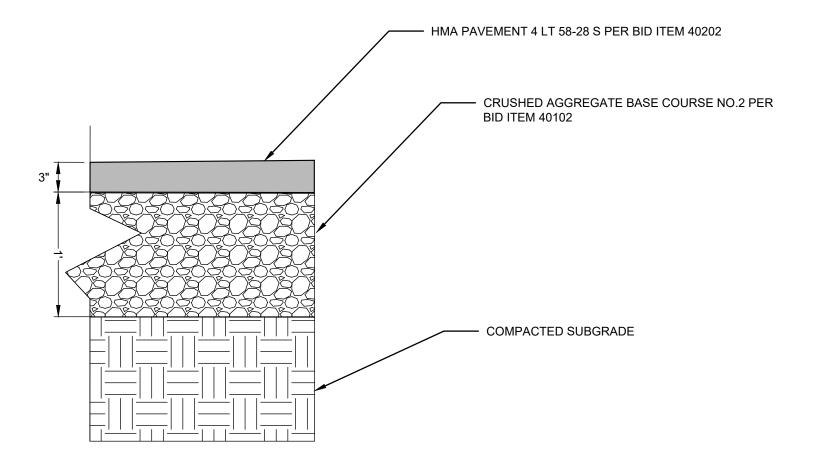
ITEM	DATE
ADVERTISED TO BID	03-30-2023
-	

PUBLIC WORKS PROJECT #: 9306

SHEET TITLE:

DESIGN COMPUTATIONS

SHEET NUMBER:



ASPHALT PAVEMENT SECTION NTS

# City of Madison Department of Public Works PARKS DIVISION

City-County Building, Suite 104 210 Martin Luther King, Jr. Blvd. Madison, WI 53703



PROJECT:

PENN PARK COURTS
RECONSTRUCTION

PROJECT ADDRESS:

2101 FISHER ST MADISON, WI 53713

Although every effort has been made in preparing these plans and checking them for accuracy, the contractor and subcontractors must check all details and dimensions of their trade and be responsible for the same.

ADVERTISED TO BID 03-30-2023

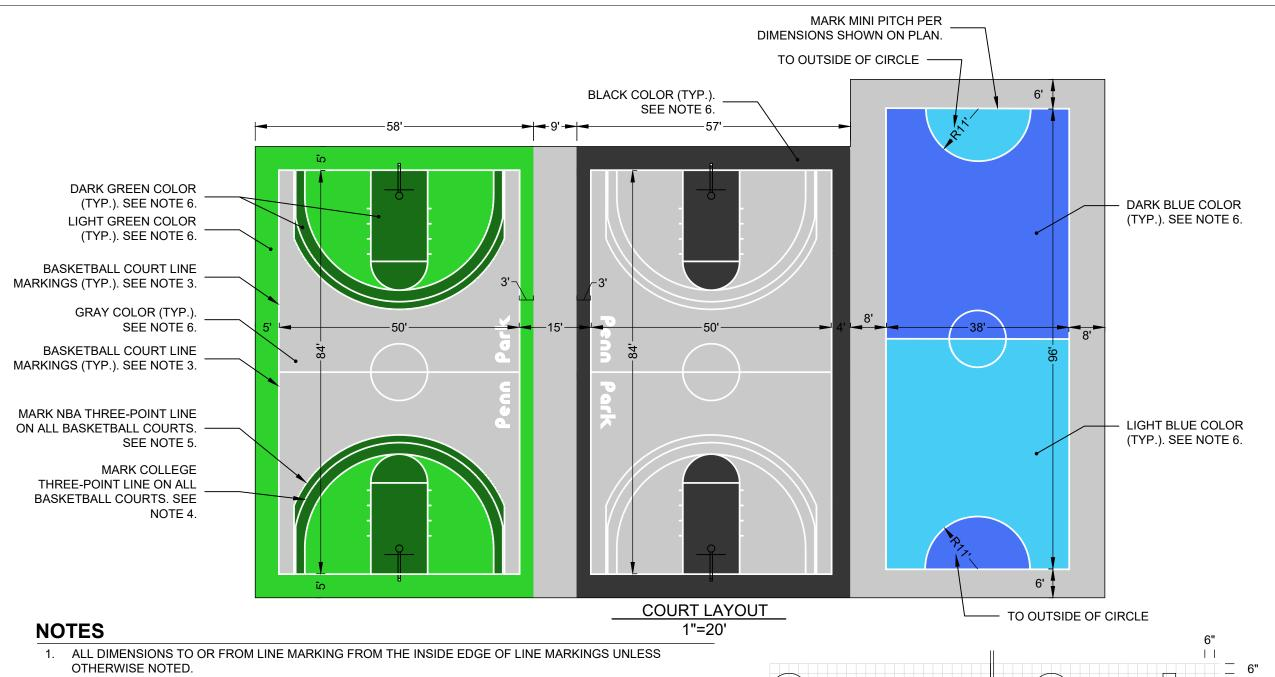
PUBLIC WORKS PROJECT #:

9306

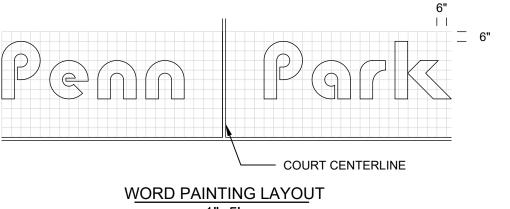
SHEET TITLE:

PAVEMENT DETAIL

SHEET NUMBER:



- 2. ALL LINE MARKINGS SHOWN SHALL BE WHITE COLOR AND 2" WIDTH. SEE SPECIFICATIONS ITEM 90004 FOR ADDITIONAL LINE PAINTING INFORMATION.
- 3. UNLESS OTHERWISE NOTED, ALL BASKETBALL COURT LINE MARKINGS SHALL BE IN ACCORDANCE NATIONAL FEDERATION OF STATE HIGH SCHOOL ASSOCIATIONS COURT LAYOUT GUIDELINES. A DIAGRAM CAN BE FOUND HERE: https://www.nfhs.org/media/1018381/basketball court diagram.pdf
- COLLEGE THREE-POINT LINE MARKINGS SHALL BE IN ACCORDANCE WITH 2022-2023 NCAA DIMENSIONS, A DIAGRAM CAN BE FOUND HERE: https://ncaaorg.s3.amazonaws.com/championships/sports/basketball/rules/common/PRXBB\_CourtDiagram.pdf
- NBA THREE-POINT LINE MARKINGS SHALL BE IN ACCORDANCE WITH 2022-2023 NBA RULES. DIMENSION INFORMATION CAN BE FOUND HERE: https://official.nba.com/rule-no-1-court-dimensions-equipment/
- 6. COLORS INDICATED ARE FOR ACRYLIC PAVEMENT SEAL COAT. COLOR SAMPLES SHALL BE SUBMITTED TO THE PROJECT MANAGER FOR APPROVAL PRIOR TO APPLICATION. SEE SPECIFICATIONS ITEM 90003 FOR ADDITIONAL INFORMATION.



1"=5'

**COURT LAYOUT DETAIL** 

#### City of Madison Department of Public Works **PARKS DIVISION**

City-County Building, Suite 104 210 Martin Luther King, Jr. Blvd. Madison, WI 53703



PROJECT:

PENN PARK COURTS RECONSTRUCTION

PROJECT ADDRESS:

2101 FISHER ST MADISON, WI 53713

Although every effort has been made in preparing these plans and checking them for accuracy, the contractor and subcontractors must check all details and dimensions of their trade and be responsible for

ITEM	DATE
ADVERTISED TO BID	03-30-2023

PUBLIC WORKS PROJECT #: 9306

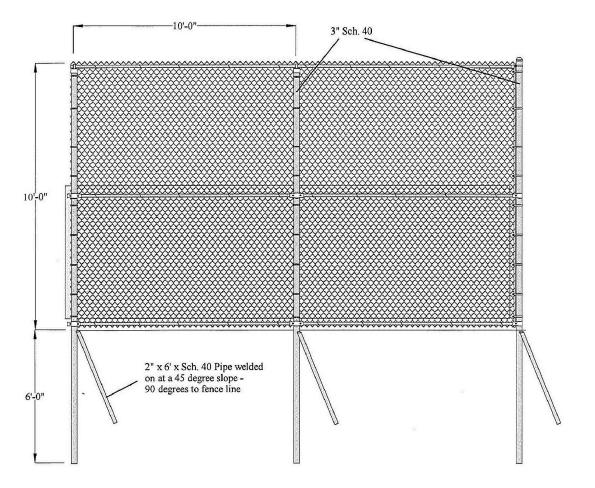
COURT LAYOUT DETAIL

SHEET NUMBER

#### **NOTES**

1) FABRIC, FRAME WORK AND FITTINGS FOR CHAIN LINK FENCE PER DETAILS SHOWN ON THIS SHEET AND IN SPECIFICATIONS SECTION 90000.

2) END/CORNER POSTS SHALL BE 3" O.D. SCHEDULE 40 WATER PIPE, GALVANIZED; LINE POSTS SHALL BE 3" O.D. SCHEDULE 40 WATER PIPE; RAILS SHALL BE  $1\frac{5}{8}$ " O.D. SCHEDULE 40 WATER PIPE, GALVANIZED; DRIVE ANCHORS SHALL BE 2' GALVANIZED SCHEDULE 40 WATER PIPE; FABRIC SHALL BE  $1\frac{3}{4}$ ", 11-GAUGE MESH, ALUMINIZED.



		Heid	tht Mes	h Gage Se	Ivage Finish	TYPE
FABRIC		10'	1 3/4	4" 11 KK	ALUM	
FRAMEWORK:		O.D.	WALL	WT PER FT	LENGTH	Schedule 40
END/CORNER POST:		3"	.203	5.79	18'	Schedule 40
LINE POST:		3"	.203	5.79	18'	Schedule 40
RAILS:		1 5/8"	.140	2.27	10' TYP.	Schedule 40



# City of Madison Department of Public Works PARKS DIVISION

City-County Building, Suite 104 210 Martin Luther King, Jr. Blvd. Madison, WI 53703



PROJECT:

PENN PARK COURTS
RECONSTRUCTION

PROJECT ADDRESS:

2101 FISHER ST MADISON, WI 53713

Although every effort has been made in preparing these plans and checking them for accuracy, the contractor and subcontractors must check all details and dimensions of their trade and be responsible for the came.

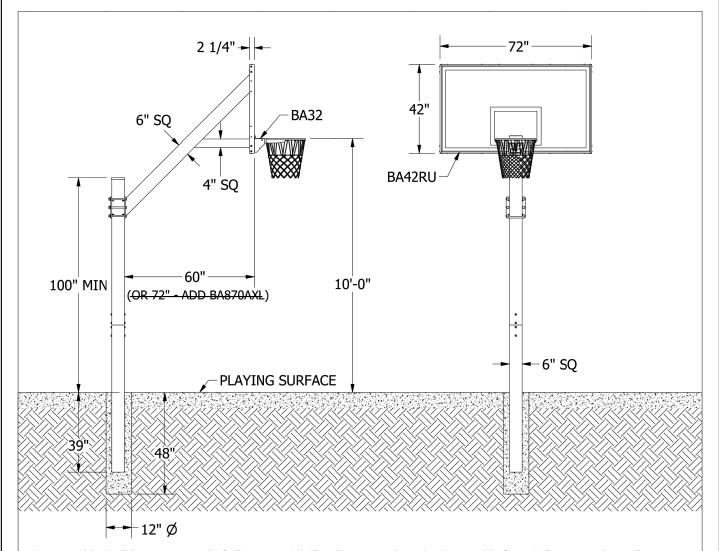
ITEM	DATE
ADVERTISED TO BID	03-30-2023

PUBLIC WORKS PROJECT #: 9306

SHEET TITLE:

FENCING DETAIL

SHEET NUMBER:



Pole assembly shall be constructed of 6" square, 3/16" wall structural steel tube suitable for a 39" in-ground installation. Pole shall be shipped in 2 pieces and attached in the middle by means of two 3/8" x 3" x 12" steel bar, and eight 1/2" x 3/4" button head cap screws forming a single, straight, rigid pole. Connecting points shall be covered by pole padding if padding is included in the system. 45° extension arm shall be 6" square, 3/16" wall structural tube with a 4" square, 1/8" wall steel tube horizontal support and 1/4" thick steel backboard support plate. Pole shall be designed so that rim mounts directly to pole to minimize stress on the backboard. Extension arm shall be mounted by means of 6 each 5/8" grade 8 bolts. Pole system shall provide a minimum setback from the front of pole to front of backboard of 60". System can be ordered with an optional 72" setback (BA870AXL) if desired. Entire pole system shall have a textured black polyester powder coated finish and carry a lifetime functional warranty. Vertical pole shall be capped to keep out rain. Backboard shall be 42" x 72" official size 1/2" clear unbreakable polycarbonate with a limited lifetime warranty. Polycarbonate shall be framed with aluminum extensions and have a white border and shooters square. Rim shall be the flexible type with official-sized 5/8" diameter ring and one-piece net attachments. Rim shall have orange powder coated finish and a 1-year limited warranty. Installation to be completed in accordance to manufacturers instructions. Do not scale drawings. Entire weight shall be 480#.



BA873U-BK ULTIMATE™ POLYCARBONATE PLAYGROUND BASKETBALL **SYSTEM** 

REVISED 5/2/22 L.M.

603 L Street, Lincoln, NE 68508 - Phone: (800) 247-7668 - Fax: (800) 638-0698 - www.bisoninc.com - info@bisoninc.com

#### City of Madison Department of Public Works **PARKS DIVISION**

City-County Building, Suite 104 210 Martin Luther King, Jr. Blvd. Madison, WI 53703



PROJECT:

PENN PARK COURTS RECONSTRUCTION

PROJECT ADDRESS:

2101 FISHER ST MADISON, WI 53713

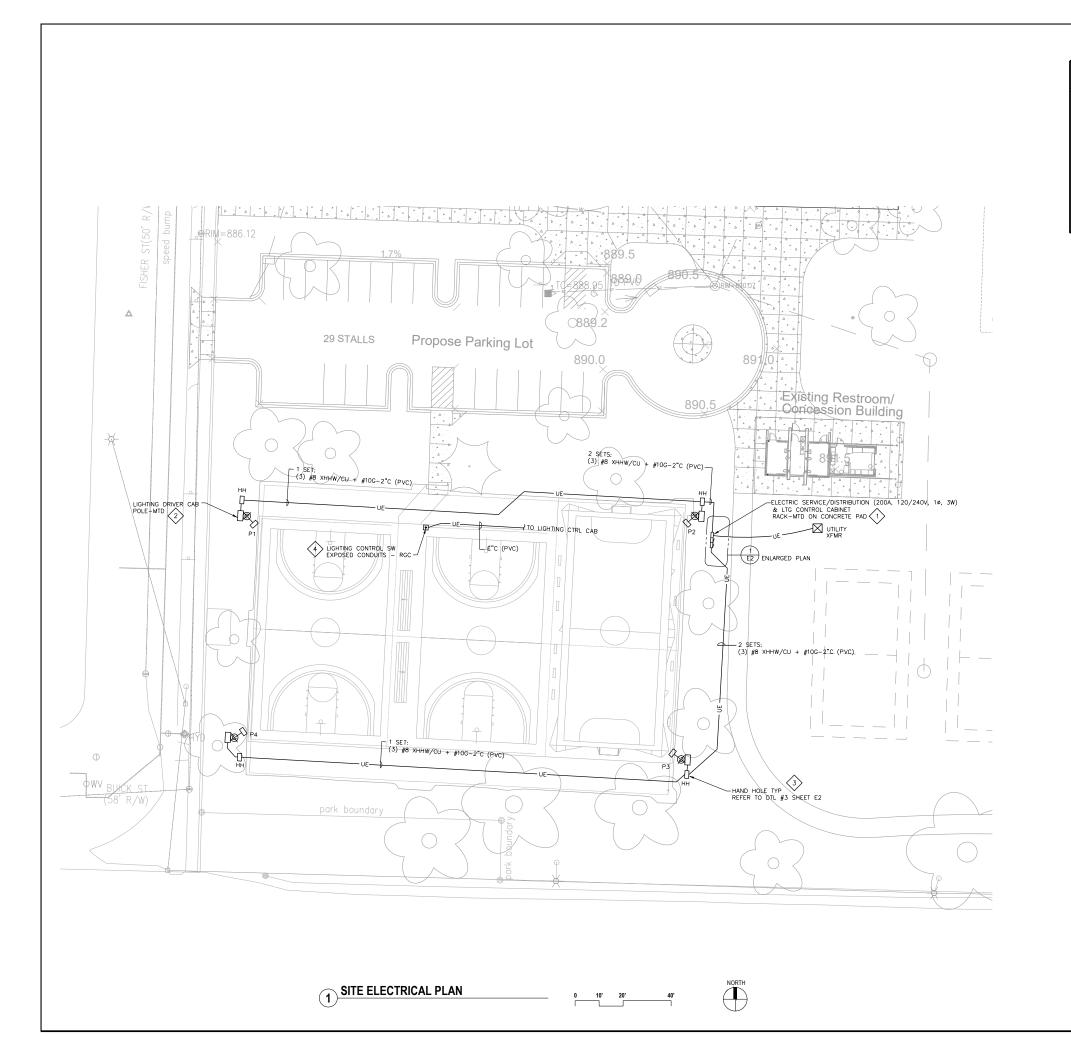
Although every effort has been made in preparing these plans and checking them for accuracy, the contractor and subcontractors must check all details and dimensions of their trade and be responsible for

ITEM	DATE
ADVERTISED TO BID	03-30-2023
-	
-	

PUBLIC WORKS PROJECT #: 9306

BASKETBALL HOOPS DETAIL

SHEET NUMBER



#### SYMBOL SCHEDULE

SAN EXISTING SANITARY SEWER

W EXISTING WATER SERVICE

EXISTING UNDERGROUND
ELECTRICAL SERVICE

T EXISTING TELEPHONE

UE UNDERGROUND ELECTRICAL SERVICE

ELECTRICAL TRANSFORMER

TELEPHONE PEDESTAL

ELECTRIC METER

POLE MTD LIGHT FIXTURE

AT GRADE HAND HOLE

#### SITE UTILITY GENERAL NOTES:

 COORDINATE NEW ELECTRIC SERVICE INSTALLATION WITH MG&E. OWNER TO PAY ALL NEW SERVICE FEES.

#### SITE UTILITY PLAN NOTES:

- COORDINATE FINAL LOCATION OF ELECTRIC SERVICE & CONTROL CABINET WITH MG&E & OWNER.
- 2) COORDINATE NEW LIGHTING POLE LOCATIONS & WIRING REQUIREMENTS WITH 'MUSCO' REP & OWNER.
- $\stackrel{\textstyle 3}{\underset{\textstyle \&}{}}$  Confirm final electrical hand hole locations with 'musco' rep  $_{\textstyle \&}$  Owner.

# City of Madison Department of Public Works PARKS DIVISION

City-County Building, Suite 104 210 Martin Luther King, Jr. Blvd. Madison, WI 53703





17 Applegate Court, Suite 200 Madison, WI 53713 Phone: (608) 288-9260 email: hein@heinengrp.com

PROJECT:

PENN PARK 2101 FISHER STREET MADISON, W

#### PENN PARK BASKETBALL COURT LIGHTING

Although every effort has been made in preparing these plans and checking them for accuracy, the contractor and subcontractors must check all details and dimensions of their trade and be responsible for the same.

IEM	DATE
BID SET	02-09-2023

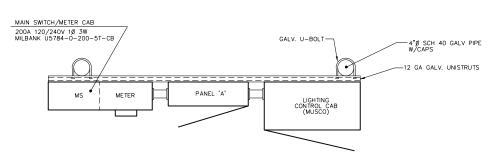
PUBLIC WORKS PROJECT #: 9306

SHEET TITLE:

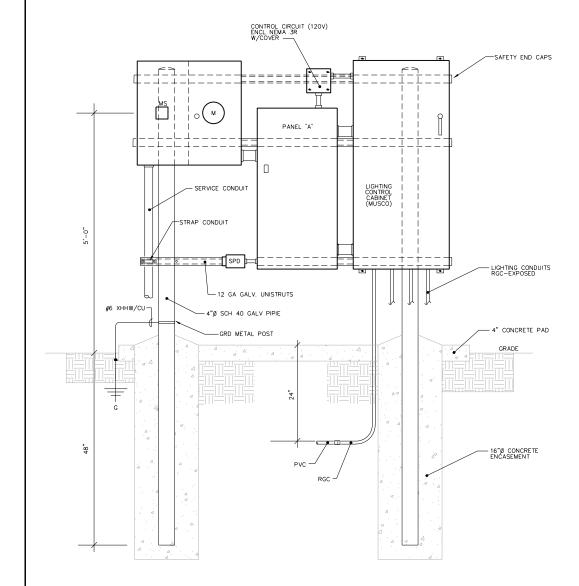
SITE ELECTRICAL PLAN

SHEET NUMBER

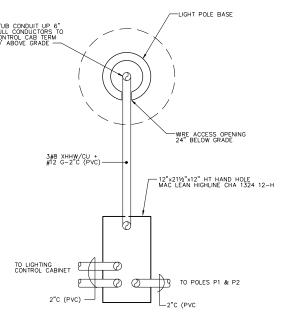
E1



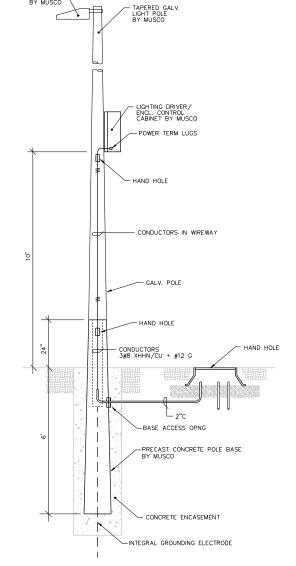
### 1) ELECTRIC SERVICE/DISTRIBUTION/CONTROL CAB PLAN

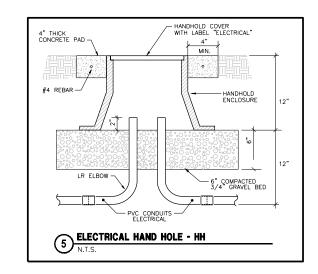


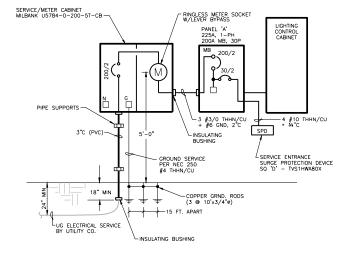
2 ELECTRIC SERVICE/DISTRIBUTION/CONTROL CAB ELEVATION N.T.S.



## TYPICAL HAND HOLE - LIGHT POLE DETAIL







## 6 ELECTRICAL SERVICE RISER - MG&E

		PAI	NEL .	'A'				AIC=2: NEMA	2K 3R, SERVIO	CE GRD	
	AMPS 225 MAIN 200			120/2				MOUNTING LOCATION	SURF		_
BRKR	DESCRIPTION	CIRC	UIT	PHASE	LOADS	CII	RCUIT	DESCRI	PTION	BR	KR
A P		WATT	NO.	Α	В	NO.	WATT			Α	F
20 2	LT POLE P3	700		1400		2	700	LT POLE P1		20	1 2
	LT POLE P3	700	3		1400	4	700	LT POLE P1			Ŀ
20 2	LT POLE P4	700		1400		6		LT POLE P2		20	4
	LT POLE P4	700			1400			LT POLE P2			L
20 1	CONTROL XFMR	300		300		10		FUTURE POLES			╀
			11			12		FUTURE POLES			₽
			13			14	_	FUTURE POLES			┸
_			15			16	_	FUTURE POLES			╀
			17			18		FUTURE POLES			╀
			19			20		FUTURE POLES			╀
			21			22		FUTURE POLES			╀
		_	23			24		FUTURE POLES			╀
			25			26		FUTURE POLES			+
30 2	TVSS			-		28 30		FUTURE POLES			H
-  -	TVSS		29	3100	2800	30	_	FUTURE POLES			L
		900	WATT	s	2000		TOT/ LOA	AL CONNECTED DS:	5900 24.6	WATT	

### City of Madison Department of Public Works PARKS DIVISION

City-County Building, Suite 104 210 Martin Luther King, Jr. Blvd. Madison, WI 53703

play MADISON PARKS



17 Applegate Court, Suite 200 Madison, WI 53713 Phone: (608) 288-9260 email: hein@heinengrp.com

PROJECT:

PENN PARK 2101 FISHER STREET MADISON, W

#### PENN PARK BASKETBALL COURT LIGHTING

Although every effort has been made in preparing these plans and checking them for accuracy, the contractor and subcontractors must check all details and dimensions of their trade and be responsible for the same.

BID SET 02 -	09-2023

PUBLIC WORKS PROJECT #: 9306

UTILITY PLAN -ELECTRICAL SERVICE **DETAILS** 

SHEET NUMBER:

4 LIGHT POLE WIRING DETAIL N.T.S.